Annual Report 1982

SECURITIES INVESTOR PROTECTION CORPORATION



SECURITIES INVESTOR PROTECTION CORPORATION 900 SEVENTEENTH STREET, N.W. SUITE 800 WASHINGTON, D.C. 20006 202-223-8400

April 29, 1983

The Honorable John S. R. Shad Chairman Securities and Exchange Commission 500 North Capitol Street, N.W. Washington, D.C. 20549

Dear Sir:

On behalf of the Board of Directors I submit herewith the Twelfth Annual Report of the Securities Investor Protection Corporation pursuant to the provisions of Section 11(c)(2) of the Securities Investor Protection Act of 1970.

Respectfully,

James G. Stearns

Chairman

	 	•	
4			

"SIPC shall not be an agency or establishment of the United States Government . . . SIPC shall be a membership corporation the members of which shall be all persons registered as broker-dealers* . . ."

—Securities Investor Protection Act of 1970 Sec. 3(a)(1)(A) & (2)(A)

Contents

- 6 A Message from the Chairman
- 8 Customer Protection Proceedings
- 10 Membership and the SIPC Fund
- 13 Litigation
- 14 Disciplinary and Criminal Actions
- 15 Administration
- 16 Financial Statements
- 20 Appendix I: Customer Protection Proceedings
- 20 A: Customer Claims and Distributions Being Processed

- 22 B: Customer Claims (Except Problem Claims) Have Been Satisfied
- 28 C: Proceedings Completed in 1982
- 28 D: Summary
- 30 Appendix II: Analysis of SIPC Revenues and Expenses for the Five Years Ended December 31, 1982
- 31 Appendix III; Distributions for Accounts of Customers for the Twelve Years Ended December 31, 1982

^{*} Except those engaged exclusively in the distribution of mutual fund shares, the sale of variable annuities, the insurance business, furnishing investment advice to investment companies and insurance companies, and those whose principal business is conducted outside the United States.

Securities Investor Protection Corporation

Directors



James G. Stearns
Chairman



Roger A. Yurchuck, Esquire Vorys, Sater, Seymour & Pease Columbus, Ohio Vice Chairman



David F. Goldberg, Partner Goldberg Securities Chicago, Illinois



Ralph D. DeNunzio President and Chief Executive Officer Kidder Peabody & Co., Inc. New York, New York



James L. Kichline Director, Division of Research and Statistics, Board of Governors of the Federal Reserve System Washington, D.C.



James W. Fuller Senior Vice President Charles Schwab & Co., Inc. San Francisco, California



Roger W. Mehle Assistant Secretary for Domestic Finance Department of the Treasury Washington, D.C.

Staff Officers

Lloyd W. McChesney Vice President—Finance

John B. Bourne Assistant Vice President—Finance

J. H. Moelter
Assistant Vice President—Finance

Theodore H. Focht General Counsel & Secretary

Michael E. Don Associate General Counsel

William H. Seckinger Associate General Counsel

Introduction

The Securities Investor Protection Corporation (SIPC) had its origins in the difficult years of 1968-70, when the paperwork crunch, brought on by unexpectedly high trading volume, was followed by a very severe decline in stock prices. Hundreds of broker-dealers were merged, acquired or simply went out of business. Some were unable to meet their obligations to customers and went bankrupt. Public confidence in our securities markets was in jeopardy.

Congress acted swiftly, passing the Securities Investor Protection Act of 1970 (SIPA). Its purpose is to afford certain protections against financial loss to customers of broker-dealers which fail and, thereby, promote investor confidence in the nation's securities markets. Currently, the limits of protection are \$500,000 per customer, except that claims for cash are limited to \$100,000 per customer.

SIPC is a nonprofit, membership corporation. Its members are, with some exceptions, all persons registered as brokers or dealers under Section 15(b) of the Securities Exchange Act of 1934 and all persons who are members of a national securities exchange.*

A board of seven directors determines policies and governs operations. Five directors are appointed by the President of the United States, subject to Senate approval. Three of the five represent the securities industry and two are from the general public. One director is appointed by the Secretary of the Treasury and one by the Federal Reserve Board from among the officers and employees of those organizations. The Chairman, who is the Corporation's chief executive officer, and the Vice-Chairman are designated by the President from the public directors.

The SIPC staff, numbering 29 is composed of the Finance Department, headed by a Vice-President, and the Legal Department headed by the General Counsel. Their functions include initiating the steps leading to the liquidation of a member, advising the trustee, his counsel and accountants, reviewing claims, auditing

distributions of property, and other activities pertaining to the Corporation's purpose. In cases where the court appoints SIPC or a SIPC employee as Trustee and in direct payment proceedings, the staff responsibilities and functions are all encompassing—from taking control of customers' and members' assets to satisfying valid customer claims and accounting for the handling of all assets and liabilities to the courts having jurisdiction.

The money required to protect customers beyond that which is available from the property in the possession of the failed broker-dealer is advanced by SIPC from a fund maintained for that purpose. The sources of money for the SIPC Fund are assessments collected from SIPC members and interest on investments in United States Government securities. If the need arises, the Securities and Exchange Commission has the authority to lend SIPC up to \$1 billion, which it, in turn, would borrow from the United States Treasury.

The self-regulatory organizations—the exchanges and the National Association of Securities Dealers, Inc. (NASD)—and the SEC report to SIPC concerning member broker-dealers who are in or approaching financial difficulty. If SIPC determines that the customers of a member require the protection afforded by the Act, the Corporation initiates steps to commence a customer protection proceeding. This requires that SIPC apply to a Federal District Court for the appointment of a trustee to carry out the liquidation. Under certain circumstances, SIPC may pay customer claims directly.

Further information about the provisions for customer account protection are contained in a booklet, "An Explanation of the Securities Investor Protection Act of 1970 as Amended through 1980," which is available in bulk from the Securities Industry Association, 20 Broad Street, New York, New York 10005, and from the National Association of Securities Dealers, Inc., 1735 K Street, N.W., Washington, D.C. 20006.

^{*} Section 3(a)(2)(A) of SIPA excludes:

⁽I) persons whose principal business, in the determination of SIPC, taking into account business of affiliated entities, is conducted outside the United States and its territories and possessions; and

⁽II) persons whose business as a broker or dealer consists exclusively of (I) the distribution of shares of registered open end investment companies or unit investment trusts, (II) the sale of variable annuities, (III) the business of insurance, or (IV) the business of rendering investment advisory services to one or more registered investment companies or insurance company separate accounts.

A Message from the Chairman



"... continuity with the past as we prepare for the future."

In Brief

It's a pleasure to report that during 1982 member failures dropped to eight from ten in 1981 and the SIPC Fund recorded a gain for the year. Moreover, except for two small cases, substantially all customer claims have been satisfied in the 18 customer protection proceedings commenced during 1981 and 1982. During the second half of 1982, no additional proceedings were commenced and the SIPC Fund gained \$6 million over the full year, totaling \$173 million at December 31, 1982.

More than \$37.8 million in cash and securities were distributed to customers in 1982 (\$100 million in 1981) from SIPC advances and from property in debtors' estates. Despite the heavy demands on the SIPC Fund, customer claims were satisfied without the need for additional assessments on SIPC members. The SIPC Fund had declined from a high of \$218.9 million in September 1981 to \$166.3 million in February 1982.

For the securities industry, 1982 was a year of challenge. The continuing evolution of highly competitive

"financial services" companies, the development of new products and services, and the task of accommodating record-breaking trading volume are but a few of the factors leading creative change on Wall Street.

On February 10, 1983 a trustee was appointed to liquidate Bell & Beckwith, Toledo, Ohio. SIPC advances required in this proceeding reduced the SIPC Fund balance below \$150 million as of April 13, 1983. As a result, member assessments at the rate of ½ of 1 percent of each member's gross revenues from the securities business will commence May 1, 1983.

Ensuring Preparedness

SIPC is also adapting to such changes, drawing on the experience of the last 12 years to help set the course for the future. We are evaluating SIPC's capabilities, and looking to the example of the securities industry's data handling systems as we seek to ensure our preparedness in today's climate.

In 1982, advanced techniques were applied in protection proceedings, where individual circumstances permitted. In the year's largest customer protection proceeding, the books and records were in good condition and customer securities were available. Portable micro computers were used to help calculate customer net equities and related reports, thereby helping customer claim satisfaction to proceed rapidly.

Ongoing Evaluation

Improvements in applying computers to liquidation procedures have continued since computers were used in 1973 in SIPC's largest case to-date, Weis Securities Inc. We are currently studying the feasibility of utilizing in-house computers for internal accounting, processing claims and related data in customer protection proceedings, and file storage and retrieval.

As part of this ongoing corporate evaluation, SIPC's Board is studying the Corporation' Public Information Program, an effort started in 1979 to increase awareness of SIPC and enhance confidence in securities markets. At year-end, a Board committee was reviewing the program in light of current industry trends.

Chairman Owens Resigns

Hugh F. Owens, the man who spearheaded the task forces, Securities Investor Protection Act (SIPA) amendments, and Public Information Program, resigned as Chairman of SIPC on February 28, 1982 to return to the private practice of law in Oklahoma City. During his eight years of able and dedicated service, protection procedures were streamlined, costs reduced and investor protection substantially increased. He was largely responsible for passage of the 1978 SIPA amendments which, among other things, authorized the transfer of customer accounts procedure which has played a major role in speeding satisfaction of customers in many of the proceedings commenced since 1978.

The terms of two other Board members expired: Adolph P. Schuman and Brenton H. Rupple. Mr. Schuman, President of Lilli Ann Corporation, served with distinction as a public member and SIPC's Vice Chairman for four years.

Brenton H. Rupple, Chairman, Robert W. Baird & Co., represented the securities industry on SIPC's Board from 1978 to 1982. Mr. Rupple, a former Governor of the American Stock Exchange, Inc. and Vice Chairman of the Securities Industry Association, has been active in industry affairs for many years. During his Senate confirmation hearings, Mr. Rupple's "outstanding record of leadership in the industry" was cited by the Banking Committee Chairman.

New Directors

In addition to my appointment as SIPC's Chairman, Mr. Ralph D. DeNunzio, President and Chief Executive Officer, Kidder, Peabody & Co., Inc. was reappointed to the Board and three new members were appointed by President Reagan.

Roger A. Yurchuck, Esquire of Vorys, Sater, Seymour & Pease, Columbus, Ohio was appointed a public member of SIPC's Board and designated Vice Chairman by President Reagan. James W. Fuller, Senior Vice President, Charles Schwab & Co., Inc., of San Francisco, and David F. Goldberg, a partner in Goldberg Securities, of Chicago, were appointed Board members representing the securities industry.

Though there has been a change in Board members, the same college of interests continues to be represented. Congress wisely created a Board of Directors whose members would always comprise representatives of the Government, the securities industry and the general public.

As SIPC's new Chairman, I am stressing continuity with the past as we prepare for the future. We will continue in the spirit Congress displayed when it created SIPC in 1970. As always, on major policy matters, the Board will confer closely with Congress, the Securities and Exchange Commission, self-regulatory organizations, and the securities industry.

Customer Protection Proceedings

"An Act to provide greater protection for customers of registered brokers and dealers and members of national securities exchanges."

-Preamble to SIPA

Customer protection proceedings were initiated for eight SIPC members in 1982, bringing the total since SIPC's inception to 161 proceedings commenced under SIPA. The 161 members represent 1.1 percent of the approximately 15,000 broker-dealers that have been SIPC members during the last twelve years. Currently, SIPC has 8,100 members.

The eight new cases compare with ten commenced in 1981 and an overall average of five per year during the period 1976 through 1980. During SIPC's first five years, 1971 through 1975, the number of proceedings commenced averaged 23 per year.

Trustees other than SIPC were appointed in each of the cases commenced during the year. SIPC members for which customer protection proceedings were undertaken are:

<u>Member</u>	Date Trustee Appointed
The Income Builders, Inc. Houston, Texas	1/06/82
A. E. Pearson, Inc. New York, New York	1/13/82
Stalvey & Associates, Inc. Jackson, Mississippi	2/18/82
T. E. Slanker Co., Inc. Portland, Oregon	2/24/82
International Securities, Inc. Denver, Colorado	2/25/82
G. S. Omni Corporation Denver, Colorado	3/08/82
G. V. Lewellyn & Co., Inc. Des Moines, Iowa	4/15/82
OTC Net, Inc. Denver, Colorado	6/09/82

119 Proceedings Completed

Of the 161 proceedings begun under SIPA to date, 119 have been completed, 40 involve problem claims and/or litigation, and claims in 2 are being processed (See Figure 1).

During SIPC's twelve-year history, cash and securities distributed for accounts of customers aggregated approximately \$438 million. Of that amount, approx-

imately \$320 million came from debtors' estates and \$118 million from the SIPC Fund (See Appendix III).

Table I shows that the 20 debtors for which net advances from the SIPC Fund of more than \$1 million have been made accounted for about 77 percent of the total advanced in all 161 customer protection proceedings. The largest net advance in a single liquidation is \$27 million for Stix & Co., Inc. This is almost equal to the net advances in the 141 smaller proceedings.

In seven proceedings SIPC advanced \$80 million, or 60 percent of net advances from the SIPC Fund for all proceedings.

Table I
Net Advances from the SIPC Fund
As of December 31, 1982

161 Customer Protection Proceedings

		Number of		Amounts
Net Advances		Proceedings		Advanced*
From	То			
\$10,000,001	up	3	\$	55,402,405
5,000,001	\$10,000,00	0 4		24,128,152
1,000,001	5,000,00	0 13		22,422,928
500,001	1,000,00	0 19		13,788,136
250,001	500,00	0 20		6,828,386
100,001	250,00	0 47		7,698,790
50,001	100,00	0 33		2,310,689
25,001	50,00	0 14		534,454
10,001	25,00	0 4		59,377
-0-	10,00	0 4	_	24,581
			\$	133,197,898

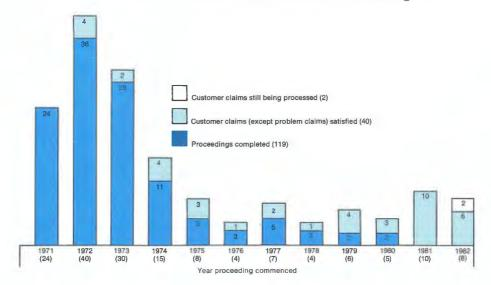
^{*}Consists of advances for accounts of customers (\$118,175,625) and for administration expenses (\$15,022,273)

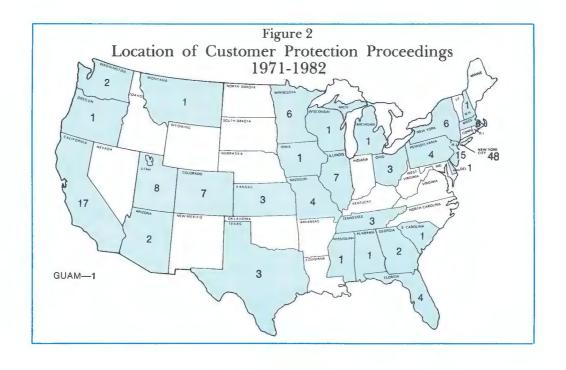
Claims Over The Limits

Of the more than 150,000 claims satisfied as of December 31, 1982, a total of 260 were for cash and securities whose value was greater than the limits of protection by SIPA.

The 260 claims, a net increase of 13 during 1982, represent approximately two tenths of one percent of all claims satisfied. The unsatisfied portion of claims, \$8.7 million, increased approximately \$3.1 million during 1982. These remaining claims approximate 2 percent of the total value of securities and cash distributed for accounts of customers.

Figure 1 Status of Customer Protection Proceedings





Membership and the SIPC Fund

"SIPC shall . . . impose upon its members such assessments as, after consultation with self-regulatory organizations, SIPC may deem necessary . . ."

-SIPA, Sec. 4(c)(2)

The net increase of 906 members during the year brought the total membership to 8,082 at December 31, 1982. Table II shows the members' affiliation for purposes of assessment collection, as well as the year's changes therein.

Table II SIPC Membership Year Ended December 31, 1982

Agents for Collection of SIPC Assessments	Added(a)	Terminated(a)	Total
National Association of Securities Dealers, Inc.	80	113	2,931
SIPC(b)	1,331	529	1,825
Chicago Board Options Exchange Incorporated	98	16	1,606
New York Stock Exchange, Inc.	33	36	877
American Stock Exchange, Inc.	31	9	413
Pacific Stock Exchange, Inc.	37	2	196
Philadelphia Stock Exchange, Inc.	9	3	131
Midwest Stock Exchange, Inc.	10	4	77
Boston Stock Exchange, Inc.	1	2	23
Spokane Stock Exchange	_	_	3
	1,630	714	8,082

Notes:

- a. Excluding transfers (1,434) of members to successor collection agents.
- b. SIPC is the collection agent and the SEC is the examining authority for brokers and dealers that are not members of any self-regulatory organization. The additions in this category reflect the temporary status of many broker-dealers between the date of their registrations under Section 15(b) of the 1934 Act and their becoming members of a securities exchange or association. The large number of terminations reflect the temporary status after broker-dealers terminate their memberships in these self-regulatory organizations and before their withdrawal of registrations as broker-dealers.

Delinquencies

Members who are delinquent in paying assessments receive notices pursuant to SIPA Section 14(a).¹ As of December 31, 1982, there were 351 members who were subjects of uncured notices, 220 of which were mailed during 1982 (57 in December), 70 during 1981 and 61 during the years 1972 through 1980. SIPC has been advised by the SEC staff that: (a) 100 of these members subsequently paid the delinquencies or their

registrations have been cancelled or are being withdrawn; (b) 25 are no longer engaged in the securities business and cancellations of their registrations have been recommended; (c) 13 are either to be recommended for administrative proceedings or otherwise resolved; and (d) 213 are being contacted by its regional offices or the affected examining authorities.

SIPC Fund

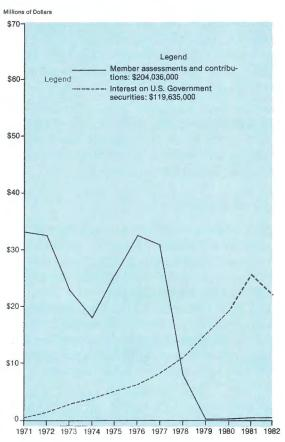
The SIPC Fund, consisting of the aggregate of cash and investments in United States Government securities, amounted to \$173 million at year end, an increase of \$6 million during the year. Tables III and IV present principal revenues and expenses for the years 1971 through 1982.

Interest from investments was \$21 million in 1982, the fifth consecutive year that it was the principal source of revenues. The 1982 member assessments of \$203,000 included \$79,000 paid by members in settlement of certain commission actions and a uniform annual assessment of \$25 that has been in effect since 1979. During the period 1971 through 1977, member assessments were the principal source of revenues and were based on a percentage of each member's gross revenue from the securities business.

For 1982, expenses of \$11,859,000 consisted of customer protection proceedings costs of \$9,857,000 and administrative expenses of \$2,002,000.

¹14(a) Failure to Pay Assessment, etc.—If a member of SIPC shall fail to file any report or information required pursuant to this Act, or shall fail to pay when due all or any part of an assessment made upon such member pursuant to this Act, and such failure shall not have been cured, by the filing of such report or information or by the making of such payment, together with interest and penalty thereon, within five days after receipt by such member of written notice of such failure given by or on behalf of SIPC, it shall be unlawful for such member, unless specifically authorized by the Commission, to engage in business as a broker or dealer. If such member denies that it owes all or any part of the full amount so specified in such notice, it may after payment of the full amount so specified commence an action against SIPC in the appropriate United States district court to recover the amount it denies owing.

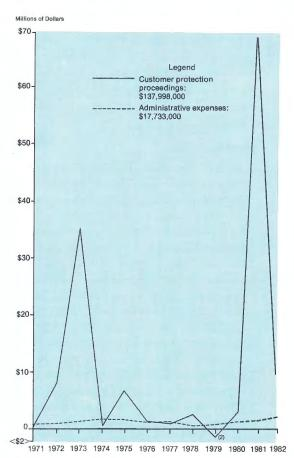
Table III SIPC Revenues for the Twelve Years Ended December 31, 1982



1971: ½ of 1%* plus an initial assessment of ½ of 1%* of 1969 revenues. \$150 minimum. 1972-1977: ½ of 1%* January 1-June 30,1978: ½ of 1 % 1979-1982 \$25 uniform annual assessment

*Rates based on each member's gross revenues from the securities business.

Table IV SIPC Expenses for the Twelve Years Ended December 31, 1982



(1) Includes net advances of \$133,198,000 and \$4,800,000 of estimated costs net of estimated recoveries.

(2) Net recoveries.

Assessment Bylaw

On January 13, 1982, the SIPC Board of Directors passed the following resolution amending article 6 of the SIPC Bylaws governing membership assessments:

WHEREAS, Section 4(d)(1)(B) of SIPA requires that this corporation impose an assessment on its membership in such a manner that the aggregate assessments payable by its members shall not be less than ¼ of 1% per annum of the aggregate gross revenues from the securities business for such members during any time that the SIPC Fund (exclusive of confirmed lines of credit) aggregates less than \$150,000,000 (or such other amount as the Securities and Exchange Commission may determine pursuant to the provisions of the Act): now be it resolved that SIPC's bylaws with respect to assessments be amended as follows in order to comply with this statutory requirement:

ARTICLE 6 Assessments

Section 1. General

- (a) Amount of Assessment.
 - (1) At any time that SIPC determines that the balance of the SIPC fund (exclusive of confirmed lines of credit) as defined in Section 4(a)(2) of the Act shall aggregate less than \$150,000,000 (or such other amount as the Commission has determined pursuant to the Act), the amount of each member's assessment shall be ¼ of one percent of such member's gross revenues from the securities business (with a minimum assessment of \$25.00 for each calendar year or part thereof) commencing on the first day of the month following the date on which SIPC announces its determination that the SIPC fund has reached such level and continuing until such time as the Board provides oth-
 - (2) During any calendar year when the assessment rate set forth in (a)(1) above has not been in effect, the amount of each member's assessment shall be \$25.00 for each calendar year or part thereof.
- (b) Payments. Assessments shall be payable at such times and in such manner as may be determined by SIPC's Vice President-Finance with the approval of the Chairman.
- (c) Collection of General Assessments. Each member of the Corporation who is a member of a self-regulatory organization shall pay assessments to its collection agent. In the case of members who are not members of any self-regulatory organization, assessments shall be paid directly to the Corporation.

- (d) Report of Collection Agents. Within 45 days after each due date, each self-regulatory organization which is the collection agent shall submit a written report to the Corporation as to any person for which it acts as collection agent whose filing or assessment payment has not been received.
- (e) Interest on Assessments. If all or any part of an assessment payable under Section 4 of the Act has not been received by the collection agent within 15 days after the due date thereof, the member shall pay, in addition to the amount of the assessment, interest at the rate of 20% per annum on the unpaid portion of the assessment for each day it has been overdue. If any broker or dealer has incorrectly filed a claim for exclusion from membership in the Corporation, such broker or dealer shall pay, in addition to assessments due, interest at the rate of 20% per annum on the unpaid assessment for each day it has not been paid since the date on which it should have been paid.
- (f) *Gross Revenues*. The term "gross revenues from the securities business" as set forth in the applicable sections of the Act includes those clarifications as are set forth in the SIPC assessment forms and instructions thereto.

Section 2. Overpayments.

If the final annual reconciliation filed by a terminated member reflects an assessment overpayment carried forward that exceeds \$25.00, SIPC may refund such excess to the member upon receipt of the member's written request therefor and after the member's SIPC collection agent has confirmed to SIPC that all of the member's assessment form filings and payments and reports required by SEC Rule 17a-5 covering periods through the termination date have been reviewed and accepted.

Section 3. Interpretation of Terms.

For purposes of this article:

- (a) The term "securities in trading accounts" shall mean securities held for sale in the ordinary course of business and not identified as having been held for investment.
- (b) The term "securities in investment accounts" shall mean securities that are clearly identified as having been acquired for investment in accordance with provisions of the Internal Revenue Code applicable to dealers in securities.
- (c) The term "fees and other income from such other categories of the securities business" shall mean all revenue related either directly or indirectly to the securities business except revenue included in Section 16(9)(A)-(K) and revenue specifically excepted in Section 4(c)(3)(C).

Litigation

During 1982, SIPC was actively involved in litigation at both trial and appellate levels. The more important court decisions are summarized below.

In SIPC v. Ambassador Church Finance/Development Group, Inc., 679 F.2d 608 (6th Cir. 1982), the court of appeals affirmed a district court ruling which held that a church, which had used the debtor firm to assist it in selling a new church bond issue, was a "customer" of the debtor, where the debtor failed to forward proceeds from the sale of certain "incentive" bonds entrusted to the debtor by the church. The appellate court held that the transaction in question did not involve a typical issuer/investment banker or underwriter relationship, and that the church, with respect to that transaction, was in the position of an investor desiring to dispose of securities and, therefore, a "customer" under SIPA.

In Clay v. Sinderson, 82-0011-CV-W-3 (W.D. Mo. May 10, 1982), the trustee sued the debtor's accounting firm, alleging negligence and breach of contract in the performance of accounting services. To sue the international accounting partnership under Missouri law, the trustee had to name and serve all of the partners. To avoid this burdensome procedure, he sought to certify the suit as a class action under the Federal Rules of Civil Procedure. The defendant accounting partnership moved to deny certification of a class. The court ordered the certification, holding that the local partners were adequate representatives of the class, that there was an absence of conflict between the local partners and other members of the class, and that there was no due process violation.

In Clay v. Traders Bank of Kansas City, 81-0954-CV-W-4 and 81-0955-CV-W-4 (W.D. Mo. May 28, 1982), the trustee sued pursuant to the Bankruptcy Code to recover a preference conferred upon the defendant bank. The bankruptcy court found that all the elements of a preference were established except for the insolvency of the debtor and that, although the statutory presumption of insolvency was met because the asset had been transferred within ninety days of the initiation of the liquidation proceeding, the presump-

tion disappeared upon the introduction by the trustee of evidence concerning insolvency. The district court reversed the bankruptcy court's decision, holding that the presumption is not rebutted until the defendant comes forward with evidence establishing the non-existence of insolvency. The defendant bank has appealed to the United States Court of Appeals for the Eighth Circuit.

In Clark v. Goldberg, 76-M-961 (D. Colo. June 15, 1982), the district court affirmed the bankruptcy court's findings that a principal of the debtor firm had converted customer funds, had mismanaged customer accounts, and had received fraudulent transfers. The district court also affirmed the bankruptcy court's subordination of the principal's legitimate claim to the claims of other creditors. The district court reversed the bankruptcy court's holding that the debtor's checks drawn to the principal without consideration in furtherance of a check kiting scheme did not constitute a fraudulent transfer.

In the case of *In re John Muir & Co.*, 82 B 11761 (Bankr. S.D.N.Y. September 1, 1982), the bankruptcy court held that the tendering by a customer to the trustee of securities to cover a short position after the filing date is neither contemplated nor permitted.

In the case of *In re G. V. Lewellyn & Co., Inc.,* 82-220-B and 82-766-C (Bankr. S.D. Iowa October 29, 1982), the bankruptcy court ordered the consolidation of the estates of the debtor and the individual principal on the ground that the principal had so commingled his financial affairs with the debtor's that the benefits of consolidation of the two estates into one bankruptcy estate would outweigh any incidental prejudice that might affect the creditors of either party.

In the Weis Securities, Inc. liquidation proceeding, the Weis trustee and SIPC, alleging an improper audit and certification of Weis's financial statements, have sued Touche, Ross & Co., Weis's pre-liquidation accountants. The action is in the discovery stage. *Redington, SIPC v. Touche, Ross & Co.*, 13996/76 (S. Ct. N.Y.Co.).

Disciplinary and Criminal Actions

"Congress enacted SIPA to ... restore confidence in the capital markets, and upgrade the financial responsibility requirements for registered brokers and dealers. The Act apportions responsibility for these tasks among the SEC, the securities industry self-regulatory organizations and the SIPC..."

—Supreme Court Justice T. Marshall May 19, 1975*

SIPC routinely forwards to the Securities and Exchange Commission, for possible action under Section 10(b) of SIPA, the names of principals and others associated with members for which SIPC customer protection proceedings have been initiated. Those individuals are also reported to the self-regulatory organization exercising primary examining authority for appropriate action by the organization. Trustees and SIPC personnel appointed to administer customer protection proceedings cooperate with the SEC and with law enforcement authorities in their investigations of possible violations of law.

As a result of SEC and self-regulatory action in 1982, fifteen persons associated with members subject to SIPC proceedings were barred from association with any broker or dealer.

Criminal and Administrative Actions,

Criminal action has been initiated in 59 of the 161 SIPC proceedings commenced since enactment of the Securities Investor Protection Act in December, 1970. A total of 156 indictments have been returned in federal or state courts, resulting in 119 convictions to date. As of December 31, 1982, trial or sentencing was pending against 33 persons who had been indicted or convicted.

Administrative and/or criminal action in 148 of the 161 SIPC customer protection proceedings initiated through December 31, 1982, was accomplished as follows:

Action Initiated	Number of Proceedings
Action illitiated	1 loceedings
 Joint SEC/Self-Regulatory Administrative Action 	39
2. Exclusive SEC Administrative Action	24
3. Exclusive Self-Regulatory Administrative Action	26
 Criminal and Administrative Action 	51
5. Criminal Action Only	8
Total	148

In the 140 customer protection proceedings in which administrative action has been effected, the following sanctions have been imposed against associated persons:

	SEC	Self-Regulatory Organizations
Notice of		
Suspension ¹	78	60
Bar from		
Association	264	158
Fines	Not Applicable	\$379,000

Suspensions by self-regulatory authorities ranged from five days to a maximum of five years. Those imposed by the SEC ranged from five days to a maximum of one year.

Bars against associated persons included exclusion from the securities business as well as bars from association in a principal or supervisory capacity.

The \$379,000 in fines assessed by self-regulatory authorities were levied against 47 associated persons and ranged from \$250 to \$50,000.

Members in or Approaching Financial Difficulty

Section 5(a)(1) of SIPA requires the SEC or the self-regulatory organizations to immediately notify SIPC upon discovery of facts which indicate that a broker or dealer subject to their regulation is in or is approaching financial difficulty. The Commission, the securities exchanges and the NASD fulfill this requirement through regulatory procedures which integrate examination and reporting programs with an early-warning procedure for notifying SIPC. The primary objective of those programs is the early identification of members which are in or are approaching financial or operational difficulty and the initiation of remedial action by the regulators necessary to protect the investing public.

^{*}SIPC v. Barbour, 421 U.S. 412.415 (1975)

¹Notices of suspension include those issued in conjunction with subsequent bars from association.

Members on Active Referral

SIPC maintained active files on 36 member firms referred under Section 5(a) during calendar year 1982. Twenty-seven new referrals were received during the year and nine active referrals had been carried forward from prior years. Eight of the 36 remained on active referral at year-end.

In addition to the formal referral of members under Section 5(a), SIPC received periodic reports from the SEC and the self-regulatory organizations identifying those members which, although not considered to be in or approaching financial difficulty, had failed to meet certain pre-established financial or operational criteria and were under closer-than-normal surveillance.

Administration

Board of Directors

On July 14, 1982, the United States Senate confirmed **James G. Stearns** as a public member of SIPC's Board of Directors. Mr. Stearns, previously Director, Office of Alcohol Fuels, U.S. Department of Energy, was designated SIPC's Chairman by President Reagan. On that same date, **James W. Fuller**, Senior Vice President, Charles Schwab & Co., Inc., was confirmed by the Senate as an industry member of the Board.

Roger A. Yurchuck, Esquire of Vorys, Sater, Seymour & Pease was confirmed by the Senate as a public director on August 16, 1982 and designated Vice Chairman by President Reagan. On that day, Ralph D. DeNunzio, President and Chief Executive Officer, Kidder, Peabody & Co., Inc. and David F. Goldberg, Partner, Goldberg Securities were confirmed as industry members of the Board.

Public Information Program

SIPC's Board of Directors formed a Public Information Committee in September to review public information issues and advertising policies and procedures. This committee is to recommend any needed changes or initiatives to enhance awareness and

understanding of SIPC and its role in promoting investor confidence in U.S. securities markets.

Jeffrey R. McCord, Director of Public Information since 1979, was designated Executive Assistant to the Chairman and serves as staff to the Public Information Committee. In addition to handling corporate communications, Mr. McCord will represent and assist the Chairman on administrative and operational matters.

Six public information trips were arranged and executed during the first six months of 1982. SIPC General Counsel, **Theodore H. Focht**, addressed six civic clubs and, with the cooperation of a number of brokerdealers, met with groups of registered representatives in three cities. Coverage in daily newspapers was secured in each and television coverage garnered in five.

SIPC initiated and/or developed stories with editors of several general or investor publications including **MONEY** Magazine and **GOOD HOUSEKEEPING** and the following regional newspapers:

The Florida Times-Union Savannah Evening Press Augusta Chronicle Jackson Daily News Jackson Clarion-Ledger Orlando Sentinel Deseret News The National OTC Stock Exchange Penny Stock News

Financial Statements

Accountants' Report

Board of Directors Securities Investor Protection Corporation Washington, D.C.

We have examined the statement of financial condition of Securities Investor Protection Corporation as of December 31, 1982, and the related statements of operations and fund balance and of changes in financial position for the year then ended. Our examination was made in accordance with generally accepted auditing standards and, accordingly, included such tests of the accounting records and such other auditing procedures as we considered necessary in the circumstances.

In our opinion, the financial statements referred to above present fairly the financial position of Securities Investor Protection Corporation at December 31, 1982, and the results of its operations and the changes in its financial position for the year then ended, in conformity with generally accepted accounting principles applied on a basis consistent with that of the preceding year.

ERNST & WHINNEY

New York, N.Y. March 1, 1983

Securities Investor Protection Corporation Statement of Financial Condition

December 31, 1982

ASSETS

U.S. Government securities, at amortized cost and accrued interest	\$	159,508
receivable (\$4,661,030); (approximate market \$177,044,000)	17	72,722,874
less allowance for possible losses (\$96,707,509) (Note 5)		8,000,000 81,958
	\$18	30,964,340
LIABILITIES AND FUND BALANCE		
Advances to trustees—in process (Note 5)		49,777 174,240
in progress (Note 5)	1	2,800,000
	1	3,024,017
Commitment (Note 4)		
Fund balance	16	67,940,323
	\$18	30,964,340
Statement of Onesations and Freed Delance		
Statement of Operations and Fund Balance for the year ended December 31, 1982		
for the year ended December 31, 1982		
Revenues:		
Interest on U.S. Government securities	\$ 2	20,808,799
overpayments (\$1,467) (Note 3)		
overpayments (\$1,467) (Note 3)		282,096
overpayments (\$1,407) (Note 3)		282,096 21,090,895
Expenses:		
Expenses: Administrative:		21,090,895
Expenses: Administrative: Salaries and employee benefits (Note 6) Legal and accounting fees		21,090,895 1,195,920 183,411
Expenses: Administrative: Salaries and employee benefits (Note 6) Legal and accounting fees Rent (Note 4)	2	1,195,920 183,411 306,440
Expenses: Administrative: Salaries and employee benefits (Note 6) Legal and accounting fees	2	1,195,920 183,411 306,440 316,358
Expenses: Administrative: Salaries and employee benefits (Note 6) Legal and accounting fees Rent (Note 4)	2	1,195,920 183,411 306,440
Expenses: Administrative: Salaries and employee benefits (Note 6) Legal and accounting fees Rent (Note 4) Other	2	1,195,920 183,411 306,440 316,358
Expenses: Administrative: Salaries and employee benefits (Note 6) Legal and accounting fees Rent (Note 4) Other Provision for estimated costs to complete customer protection proceedings (Note 5)		1,195,920 183,411 306,440 316,358 2,002,129 9,856,599 1,858,728
Expenses: Administrative: Salaries and employee benefits (Note 6) Legal and accounting fees Rent (Note 4) Other Provision for estimated costs to complete customer protection proceedings (Note 5) Excess revenues		1,195,920 183,411 306,440 316,358 2,002,129 9,856,599 1,858,728 9,232,167
Expenses: Administrative: Salaries and employee benefits (Note 6) Legal and accounting fees Rent (Note 4) Other Provision for estimated costs to complete customer protection proceedings (Note 5)	1 15	1,195,920 183,411 306,440 316,358 2,002,129 9,856,599 1,858,728 9,232,167 68,708,156

Statement of Changes in Financial Position

for the year ended December 31, 1982

Cash provided	from	(used in)	operations:
---------------	------	-----------	-------------

Provided:	
Interest on U.S. Government securities	\$ 20,264,008
Member assessments	282,096
	20,546,104
Used:	
Administrative expenses	(1,926,093)
Advances to trustees and direct payments, net of recoveries (\$4,474,709)	(12,956,322)
	(14,882,415)
	5,663,689
Other uses of cash:	
Purchases of U.S. Government securities, net	
Miscellaneous	(56,969)
Decrease in cash	(1,481,144)
Cash, beginning of year	1,640,652
Cash, end of year	

See notes to financial statements.

Notes to Financial Statements

Organization

The Securities Investor Protection Corporation (SIPC) was created by the Securities Investor Protection Act of 1970 (SIPA), which was enacted on December 30, 1970 primarily for the purpose of providing protection to customers of its members. SIPC is a nonprofit membership corporation and shall have succession until dissolved by an Act of Congress. Its members include all persons registered as brokers or dealers under Section 15(b) of the Securities Exchange Act of 1934 and all persons who are members of a national securities exchange except for those persons excluded under SIPA.

2. The "SIPC Fund"

The "SIPC Fund," as defined by SIPA, consists of cash and U.S. Government securities aggregating \$172,882,382.

In the event the SIPC Fund is or may reasonably appear to be insufficient for the purposes of SIPA, the Securities and Exchange Commission is authorized to make loans to SIPC and, in that connection, the Commission is authorized to issue notes or other obligations to the Secretary of the Treasury in an aggregate amount not to exceed \$1,000,000,000.

3. Member assessments and subsequent event

Each member's assessment for 1982 is \$25. Assess-

ment revenues include \$78,914 paid by members in settlement of certain Commission actions.

On February 10, 1983 a customer protection proceeding was commenced that is expected to require advances that would reduce the SIPC Fund to less than \$150,000,000. Pursuant to SIPA and SIPC's bylaws, assessments of ¼ of 1% per annum on each member's gross revenues from the securities business apply during any period when the SIPC Fund is less than \$150,000,000 and shall continue until such time as the SIPC Board provides otherwise.

4. Commitment

SIPC occupies office space under a lease expiring December 31, 1987 and renewable for five years. Future minimum annual rentals, \$292,015 for 1983 through 1987, aggregate \$1,460,075. Additional rental based on increases, over 1981 levels, in operating expenses and real estate taxes, as well as increases over the November 30, 1982 level, in the Consumer Price Index are required by the lease. Rent expense for 1982 totalled \$306,440.

5. Customer protection proceedings

Customer protection proceedings (proceedings) include liquidations conducted by court appointed trustees and direct payment proceedings conducted by SIPC. There are 42 liquidations in progress at

December 31, 1982. Customer claims, except problem claims, have been satisfied in 40 of these proceedings and in 2 proceedings customer claims are still being processed.

Advances to trustees represent net amounts disbursed and amounts currently payable for proceedings in progress, less an allowance for possible losses.

Estimated costs to complete proceedings are accrued

based upon the costs of completed cases of comparable size and complexity and other costs that can be reasonably estimated. Future recoveries are estimated based upon the expected disposition of the debtors' estates.

The following table summarizes transactions during the year that result from these proceedings:

	Customer Protection Proceedings		
	Advances to trustees, less allowance for possible losses	Estimated costs to complete	
Balance, beginning of year	\$11,700,000	(\$19,400,000)	
Add: Provision for estimated costs			
to complete proceedings		(9,856,599)	
Less: Advances to trustees and direct payments, net of recoveries not			
estimated previously (\$774,709)		16,456,599	
Recoveries estimated previously	(3,700,000)		
Balance, end of year	\$ 8,000,000	(\$12,800,000)	

Customer payments and related expenses of direct payment proceedings are recorded as expenses as they are incurred.

These financial statements do not include accountability for assets and liabilities of members being liquidated by SIPC as Trustee. Such accountability is reflected in reports required to be filed with the courts having jurisdiction.

6. Retirement Plan

SIPC has a non-contributory retirement plan covering all employees. SIPC's policy is to fund retirement expenses accrued. Retirement expense, \$101,000 for 1982, is actuarially determined using the projected benefit method.

As of January 1, 1983, the most recent actuarial valuation date, the market value of plan assets was \$1,555,266, and the present value of accumulated plan benefits based on an assumed interest rate of 9.5 percent per annum, calculated in accordance with Statement No. 36 of the Financial Accounting Standards Board, was as follows:

Vested:

Retired members and survivors	
currently receiving payments	\$229,365
Other members	534,280
	763,645
Non-vested	83,124
	\$846,769

APPENDIX I

Customer Protection Proceedings

PART A: Customer Claims and Distributions Being Processed

Member and Trustee By Date of Appointment	Date Regis- tered as Broker-Dealer	Filing Date	Trustee Appointed	Customers ^(a) To Whom Notices and Claim Forms Were Mailed	Responses ^(a) Received
A.E. Pearson, Inc. New York, New York (William J. Rochelle, III, Esq.)	10/13/76	1/13/82	1/13/82	115	8
G.V. Lewellyn & Co., Inc. Des Moines, Iowa (Paul R. Tyler, Esq.)	3/30/81	4/ 8/82	4/15/82	600	50
TOTAL 2 MEMBERS: PART A				715	58

Distributions From Debtors' Estates

SIPC Advances

Trom Debiors Estates							
Value	Number of Customers	Total Advanced	Administration Expenses	Contractual Commitments	Securities	Cash	Number of Customers
		\$ 48,906	\$10,000			\$ 38,906	1
		357,352	36,461		\$61,792	259,099	13
		\$406,258	\$46,461		\$61,792	\$298,005	14

APPENDIX I

Customer Protection Proceedings

PART B: Customer Claims (Except Problem Claims) Have Been Satisfied

Member and Trustee By Date of Appointment	Date Regis- tered as Broker-Dealer	Filing Date	Trustee Appointed	Customers ^(a) To Whom Notices and Claim Forms Were Mailed	Responses ^(a) Received
C. H. Wagner & Co., Inc., Boston, Massachusetts (Thomas J. Carens, Esq.)	6/23/69	2/22/72	2/28/72	14,000	839
Equitable Equities, Inc., New York, New York (Robert E. Smith, Esq.)	2/ 4/70	10/13/72	10/13/72 2/15/78*	134	69
Havener Securities Corp., New York, New York (Ezra G. Levin, Esq.)	11/13/59	10/13/72	10/24/72	900	533
C. I. Oren & Co., Inc., New York, New York (Martin R. Gold, Esq.)	11/10/68	10/13/72	10/26/72	345	61
Pacific Western Securities, Inc., Los Angeles, California (Edwin M. Lamb)	8/ 7/66	3/26/73	3/28/73	3,023	521
Weis Securities, Inc., New York, New York (James W. Giddens, Esq.)	8/ 1/65	5/24/73	5/30/73 7/28/80*	55,026	34,000
†In the administration of the estate, advances to pay cus were not separately identified.	tomers' free cred	it balances or	cash in lieu of s	securities	
Christian-Paine & Co., Inc. Carlton Cambridge & Co., Inc. Hasbrouck Heights, New Jersey (Irwin Weinberg, Esq.)	6/24/70 7/21/68	4/10/74	4/18/74	17,500	7,884
Llorens Associates, Inc., New York, New York (Lloyd Frank, Esq.)	4/ 1/70	6/18/74	7/ 1/74	548	93
Financial House, Inc., Detroit, Michigan (David Robb, Esq.)	3/ 9/55	9/17/74	9/18/74	1,958	708
Henry C. Atkeison, Jr., d/b/a Ambassador Church Finance Development Group, Inc.; d/b/a Atalbe Christian Credit Association, Inc., Brentwood, Tennessee (Fred D. Bryan)	4/18/70	11/ 7/74	12/17/74	531	115
Executive Securities Corp., New York, New York (Cameron F. MacRae III, Esq.)	11/ 8/67	2/14/75	2/14/75	8,740	2,757
G. H. Sheppard & Co., Inc., New York, New York (Jerome M. Selvers, Esq.)	4/ 4/73	3/ 4/75	3/25/75	175	27
Investors Security Corp., Monroeville, Pennsylvania (Thomas P. Ravis, Esq.)	5/ 8/66	9/15/75	9/15/75	4,300	244

^{*}Successor Trustee

Distributions From Debtors' Estates

SIPC Advances

From Debtors' Estates			SIPC Advances									
	Value	Number of Customers	Total Advanced		ministration Expenses		ontractual mmitments	5	Securities		Cash	Number of Customers
\$	54,889	8	\$ 1,140,300	\$	69,312	\$	9,887	\$	72,846	\$	988,255	253
	131,585	45	116,867		36,402		27,604		16,034		36,827	33
	814,261	491	552,753		338,770		24,044		16,368		173,571	233
	1,800	1	355,844		219,639		59,071		33,710		43,424	45
	360,006	276	1,558,458		435,943		18,163		980,074		124,278	361
18	32,625,657	32,000 (Estimated)	7,189,373					7	,189,373†			31,500 (Estimated)
	776,386	12,572	3,530,886	1,	224,504		3,125	2	,044,056		259,201	6,571
	31,174	40	130,579		74,337		214		17,823		38,205	30
	431,422	226	972,499		33,939		38		811,405		127,117	284
	6,860	11	180,067		65,507				22,243		92,317	18
	2,271,501	1,219	2,121,009		25,531		30,535	1	,449,655		615,288	1,341
	11,071	6	154,456		60,436		8,950		26,866		58,204	15
	800	1	574,291		243,186				165,857		165,248	21

APPENDIX I

Customer Protection Proceedings

PART B: Customer Claims (Except Problem Claims) Have Been Satisfied

Member and Trustee By Date of Appointment	Date Regis- tered as Broker-Dealer	Filing Date	Trustee Appointed	Customers ^(a) To Whom Notices and Claim Forms Were Mailed	Responses ^(a) Received
Institutional Securities of Colorado, Inc., Denver, Colorado (Ralph M. Clark, Esq.)	4/27/71	9/29/76	10/ 4/76	9,000	1,780
Swift, Henke & Co., Inc., Chicago, Illinois (J. William Holland, Esq.)	5/30/65	3/14/77	3/15/77	1,350	186
I.E.S. Management Group, Inc., Irvington, New Jersey (Michael R. Griffinger, Esq.)	6/17/70	6/ 9/77	9/27/77	3,600	1,682
Douglas F. Brown Financial Services, Inc., Longview, Washington (James E. Newton, Esq.)	7/15/77	6/14/78	7/18/78	419	38
Francis Eugene Mooney, Jr., d/b/a Bach Planning Co., Knoxville, Tennessee (SIPC)	8/ 5/69	5/25/77	5/23/79	188	23
Link-Up + 1 Securities, Inc., Denver, Colorado (SIPC)	12/22/78	5/17/79	8/ 9/79	117	25
Hamilton/Cooke & Co. of Florida, Inc., Miami, Florida (SIPC)	4/10/78	9/25/79	10/ 2/79	946	244
P. J. Kisch & Co., Inc., Minneapolis, Minnesota (SIPC)	6/15/78	11/ 5/79	11/ 9/79	1,407	769
Simpson, Emergy & Company, Inc., Pittsburgh, Pennsylvania (Carl F. Barger, Esq.)	2/ 2/54	3/ 3/80	3/ 3/80	3,500	616
Perry, Adams & Lewis Securities, Inc., Kansas City, Missouri (George H. Clay, Esq.)	12/ 4/75	4/ 2/80	4/11/80	259	18
Yasin Jaffer, Chicago, Illinois (SIPC)	1/13/78	2/28/80	8/28/80	255	16
Dennis Lee Mirus, Lake Forest, Illinois (Robert D. Glick, Esq.)	1/11/79	10/10/80	3/17/81	19	15
Gallagher, Boylan & Cook, Inc., Beverly Hills, California (Charles D. Axelrod, Esq.)	11/ 3/67	3/17/81	3/17/81 4/ 9/82*	3,000	1,363
The Investment Bankers, Inc., Denver, Colorado (James H. Turner, Esq.)	10/23/80	7/10/81	7/15/81	2,500	1,939
First State Securities Corp., North Miami, Florida (John L. Britton, Esq.)	6/19/75	7/24/81	7/24/81	3,064	926

^{*}Successor Trustee

Distributions From Debtors' Estates

SIPC Advances

From Debtors' Estates								
Value	Number of Customer	Total Advanced	Administration Expenses	Contractual Commitments	Se	curities	Cash	Number of Customers
\$ 2,984,334	911	\$ 284,060			\$	181,104	\$ 102,956	484
2,393,049	88	503,693				218,924	284,769	106
		5,550,552	\$ 539,503				5,011,049	519
		235,538	43,712			580	191,246	20
		261,521	346			75,525	185,650	15
660	1	175,332	11,830			114,962	48,540	18
2,364,648	204	175,658				175,658		102
1,581,316	697	182,023	4,964			91,700	85,359	92
4,589,216	493	825,815	45,302			349,374	431,139	300
		1,121,704	498,989			570,123	52,592	13
		54,517	2,017			47,500	5,000	3
		4,000	4,000					
3,000,000 (Estimated)	1,363	3,520,670	494,670		3	3,026,000		1,363
2,128,941	883	5,559,522	467,478			153,106	4,938,938	1,189
		670,325	70,353	\$ 60,804		329,980	209,188	209

APPENDIX I

Customer Protection Proceedings

PART B: Customer Claims (Except Problem Claims) Have Been Satisfied

Member and Trustee By Date of Appointment	Date Regis- tered as Broker-Dealer	Filing Date	Trustee Appointed	Customers ^(a) To Whom Notices and Claim Forms Were Mailed	Responses ^(a) Received
Joseph Sebag, Incorporated, Los Angeles, California (Eugene W. Bell, Esq.)	3/ 7/68	7/27/81	7/27/81	8,000	4,307
John Muir & Co., New York, New York (Harvey R. Miller, Esq.)	10/28/37	8/16/81	8/16/81	54,500	10,000 (Estimated)
M. S. Wien & Co., Inc., Jersey City, New Jersey (Michael R. Griffinger, Esq.)	11/15/74	9/10/81	9/10/81	45,000	9,186
Langheinrich & Fender, Inc., Salt Lake City, Utah (Herschel J. Saperstein, Esq.)	2/ 2/78	9/14/81	9/22/81	4,330	2,750
Stix & Co., Inc., St. Louis, Missouri (Harry O. Moline, Jr., Esq.)	3/12/70	11/ 5/81	11/ 9/81	4,300	1,092
Morton Paul Kominsky, North Bergen, New Jersey (Richard D. Shapiro, Esq.)	2/13/70	12/18/81	12/18/81	424	76
The Income Builders, Inc., Houston, Texas (Thad Grundy, Esq.)	8/10/61	12/10/81	1/ 6/82	2,229	22
Stalvey & Associates, Inc., Jackson, Mississippi (Henry E. Chatham, Jr., Esq.)	2/18/78	2/18/82	2/18/82	229	52
T. E. Slanker Co., Inc., Portland, Oregon (Douglas M. Thompson)	8/20/69	2/ 4/82	2/24/82	9,000	2,100
International Securities, Inc., Denver, Colorado (William D. Scheid, Esq.)	1/ 6/76	2/25/82	2/25/82	5,000	1,262
G. S. Omni Corporation, Denver, Colorado (James H. Turner, Esq.)	2/25/80	2/24/82	3/ 8/82	8,500	3,347
OTC Net, Inc., Denver, Colorado (Glen E. Keller, Jr., Esq.)	8/10/78	6/ 3/82	6/ 9/82	38,500	15,086
TOTAL 40 MEMBERS: PART B				316,816	106,771

Distributions From Debtors' Estates

SIPC Advances

	FIGHT Deptors	Estates			,	SIPC Advances				
_	Value	Number of Customers		Total Advanced	ministration Expenses	Contractual Commitments	Securities		Cash	Number of Customers
\$	15,245,632	2,417	\$	12,020,877	\$ 310,076		\$ 5,181,095	\$	6,529,706	1,328
	15,841,391	10,000 (Estimated)		15,724,555	225,000		15,499,555			10,000 (Estimated)
	2,021,725	2,053		5,828,706	50,000	\$281,936	2,405,920		3,090,850	3,495
	1,531,773	2,267		969,810	309,474	3,558	180,768		476,010	1,306
				27,656,974			17,477,158	,	10,179,816	841
	5,978	10		46,174	3,894		27,093		15,187	46
				158,274	5,000				153,274	10
				1,319,211	61,838		1,069,850		187,523	51
				187,976	59,981		127,995			
				132,606	105,751		10,479		16,376	29
	3,707,691	2,447		1,140,743	490,611		11,138		638,994	516
	15,575,600	12,858		1,413,032	923,244		39,788		450,000	
\$2	260,489,366	83,588	\$1	04,301,250	\$ 7,555,539	\$527,929	\$60,211,685	\$3	36,006,097	62,760

APPENDIX I

Customer Protection Proceedings

PART C: Proceedings Completed in 1982

		Number of Customers For Whom Trustees	
Member and Trustee By Date of Appointment	Trustee Appointed	Have Distributed Securities and Cash	Total
JNT Investors, Inc., New York, New York (Jerry B. Klein)	2/15/72	897	\$ 2,574,137
Custodian Security Brokerage Corp., New York, New York (Lyonel E. Zunz, Esq.)	3/ 7/73	21	33,753
Memme & Co., Inc., New York, New York (Edward Farman, Esq.)	4/15/74	20	77,386
Benchmark Securities, Inc., Los Angeles, California (Direct Payment)	9/22/78*	9	
Paul Kendrick & Co., Inc., San Francisco, California (SIPC)	4/17/79	3	129,666
Mister Discount—Stockbrokers, Inc., Chicago, Illinois (Robert E. Ginsberg, Esq.)	6/ 4/80	541	4,949,347
Monterey Securities Corporation, San Francisco, California (SIPC)	11/ 4/80	20	12,593
TOTAL 7 MEMBERS 1982 TOTAL 112 MEMBERS 1973-1981(b)		1,511 50,591	7,776,882 61,935,933
TOTAL 119 MEMBERS 1973-1982		52,102	\$ 69,712,815
*Date notice published		Responses Received/ Customers Receiving	
PART D: Summary		Distributions	
Part A: 2 Members—Customer Claims and Distribu Processed by Trustees	tions Being	58	
Part B: 40 Members—Customer Claims (Except Pro Have Been Satisfied	106,771	\$260,489,366	
Sub-Total		106,829	260,489,366
Part C: 119 Members—Proceedings Completed		52,102 ^(c)	69,712,815
TOTAL		158,931	\$330,202,181

Notes:

⁽a) Notices and claim forms are commonly sent to all persons who, from the debtor's records, may have been customers. This is done so that potential claimants may be advised of the proceeding.

⁽b) Revised from previous reports to reflect subsequent recoveries, disbursements and adjustments.

⁽c) Number of customers receiving securities and/or cash.

⁽d) To be reported at completion of liquidation.

Distrib From Debte		SIPC Advances									
For Accounts of Customers	Administration Expenses	Total Advanced	Administration Expenses	Contractual Commitments	Securities	Cash					
\$ 2,209,043	\$ 365,094	\$ 531,861	\$ 337,432		\$ 20,848	\$ 173,581					
1,218	32,535	161,358	108,720		29,927	22,711					
12,706	64,680	149,368	118,064	\$ 7,563	4,300	19,441					
		75,059	5,924			69,135					
90,153	39,513	49,281	846			48,435					
4,834,205	115,142	59,706	59,706								
12,375	218	192,963	63,700		63,188	66,075					
7,159,700	617,182	1,219,596	694,392	7,563	118,263	399,378					
52,064,140	9,871,793	27,270,794	6,725,882	821,291	11,440,300	8,283,321					
\$ 59,223,840	\$10,488,975	\$ 28,490,390	\$ 7,420,274	\$ 828,854	\$11,558,563	\$ 8,682,699					
	(d)	ф 406.0E0	\$ 46,461		¢ 61.700	\$ 298,005					
	(3)	\$ 406,258	\$ 46,461		\$ 61,792	\$ 298,005					
\$260,489,366	(d)	104,301,250	7,555,539	\$ 527,929	60,211,685	36,006,097					
260,489,366		104,707,508	7,602,000	527,929	60,273,477	36,304,102					
59,223,840	\$10,488,975	28,490,390	7,420,274	828,854	11,558,563	8,682,699					
\$319,713,206	\$10,488,975	\$133,197,898	\$15,022,274	\$1,356,783	\$71,832,040	\$44,986,801					

APPENDIX II

Analysis of SIPC Revenues and Expenses for the Five Years Ended December 31, 1982

	1982	1981	1980	1979	1978
Revenues: Interest on U.S. Government securities Member assessments and contributions Interest on assessments	\$20,807,973 282,096 826	\$24,001,865 259,506 7,063	\$19,501,245 154,169 76	\$15,342,696 64,321 8,728	\$11,168,387 8,235,672 6,493
mores, on accessments	21,090,895	24,268,434	19,655,490	15,415,745	19,410,552
Expenses:		-			
Administrative:					
Salaries and employee benefits	1,195,920	1,113,512	1,069,755	1,009,117	1,032,237
Assessment collection direct costs	2,935	1,851	680	2,080	4,800
Legal fees	142,411	12,813	50,733	19,850	22,814
Accounting fees (includes in 1982 \$25,000 related to a customer protection proceeding)	41,000	13,258	12,200	7,400	7,200
Other:					
Printing and mailing annual and interim reports	16,322	16,735	15,601	12,715	11,505
Directors fees and expenses Travel and subsistence	11,200 135,786	3,098 118,220	2,160 44,556	2,242 36,446	2,517
Personnel recruitment	2,998	3,691	8,920	5,787	37,281 1,855
Rent—office space	306,440	158,394	130,725	131,302	112,844
Depreciation and amortization	12,866	12,705	11,979	11,474	12,320
Insurance	9,792	11,265	8,284	8,597	7,615
Postage	9,950	8,527	7,712	5,021	7,763
Office supplies and expense	52,534	53,784	50,226	46,716	56,842
Telephone and telegraph	23,646	25,278	24,006	22,191	22,783
Custodian fees	9,164	11,333	11,207	9,861	14,230
Miscellaneous	29,165	31,907	26,503	19,100	23,442
	619,863	454,937	341,879	311,452	310,997
	2,002,129	1,596,371	1,475,247	1,349,899	1,378,048
Public information program consultant's fees	_	101,411	150,503	44,383	5,000
, •	2,002,129	1,697,782	1,625,750	1,394,282	1,383,048
Net advances to: Trustees other than SIPC: Contractual commitments (net recoveries) Securities (net recoveries) Cash	277,399 5,898,713 7,134,544	47,195 51,526,215 11,585,507	(29,814) 818,362 1,030,140	(49,850) (6,000,106) 608,402	75,688 2,545,722
Trustees other than SIPC: Contractual commitments (net recoveries) Securities (net recoveries)	5,898,713	51,526,215	818,362	(6,000,106)	75,688
Trustees other than SIPC: Contractual commitments (net recoveries) Securities (net recoveries) Cash	5,898,713 7,134,544 13,310,656	51,526,215 11,585,507 63,158,917	818,362 1,030,140 1,818,688	(6,000,106) 	75,688 2,545,722 2,492,961 236,647
Trustees other than SIPC: Contractual commitments (net recoveries) Securities (net recoveries) Cash Administration expenses	5,898,713 7,134,544 13,310,656 3,331,870	51,526,215 11,585,507 63,158,917 1,292,915 64,451,832	818,362 1,030,140 1,818,688 987,077	(6,000,106) 608,402 (5,441,554) 255,375 (5,186,179)	75,688 2,545,722 2,492,961
Trustees other than SIPC: Contractual commitments (net recoveries) Securities (net recoveries) Cash Administration expenses Estimate of future recoveries* SIPC as Trustee:	5,898,713 7,134,544 13,310,656 3,331,870 16,642,526 ————————————————————————————————————	51,526,215 11,585,507 63,158,917 1,292,915 64,451,832 (10,000,000) 54,451,832	818,362 1,030,140 1,818,688 987,077 2,805,765 — 2,805,765	(6,000,106) 608,402 (5,441,554) 255,375 (5,186,179) (1,500,000) (6,686,179)	75,688 2,545,722 2,492,961 236,647 2,729,608
Trustees other than SIPC: Contractual commitments (net recoveries) Securities (net recoveries) Cash Administration expenses Estimate of future recoveries*	5,898,713 7,134,544 13,310,656 3,331,870 16,642,526	51,526,215 11,585,507 63,158,917 1,292,915 64,451,832 (10,000,000)	818,362 1,030,140 1,818,688 987,077 2,805,765	(6,000,106) 608,402 (5,441,554) 255,375 (5,186,179) (1,500,000)	75,688 2,545,722 2,492,961 236,647 2,729,608
Trustees other than SIPC: Contractual commitments (net recoveries) Securities (net recoveries) Cash Administration expenses Estimate of future recoveries* SIPC as Trustee: Securities (net recoveries)	5,898,713 7,134,544 13,310,656 3,331,870 16,642,526 ————————————————————————————————————	51,526,215 11,585,507 63,158,917 1,292,915 64,451,832 (10,000,000) 54,451,832	818,362 1,030,140 1,818,688 987,077 2,805,765 — 2,805,765 1,355,679	(6,000,106) 608,402 (5,441,554) 255,375 (5,186,179) (1,500,000) (6,686,179) 75,525	75,688 2,545,722 2,492,961 236,647 2,729,608
Trustees other than SIPC: Contractual commitments (net recoveries) Securities (net recoveries) Cash Administration expenses Estimate of future recoveries* SIPC as Trustee: Securities (net recoveries) Cash	5,898,713 7,134,544 13,310,656 3,331,870 16,642,526 ————————————————————————————————————	51,526,215 11,585,507 63,158,917 1,292,915 64,451,832 (10,000,000) 54,451,832 40,425 38,687 79,112	818,362 1,030,140 1,818,688 987,077 2,805,765 — 2,805,765 1,355,679 417,275 1,772,954	(6,000,106) 608,402 (5,441,554) 255,375 (5,186,179) (1,500,000) (6,686,179) 75,525 336,817 412,342	75,688 2,545,722 2,492,961 236,647 2,729,608
Trustees other than SIPC: Contractual commitments (net recoveries) Securities (net recoveries) Cash Administration expenses Estimate of future recoveries* SIPC as Trustee: Securities (net recoveries) Cash Administration expenses (net recoveries)	5,898,713 7,134,544 13,310,656 3,331,870 16,642,526 ————————————————————————————————————	51,526,215 11,585,507 63,158,917 1,292,915 64,451,832 (10,000,000) 54,451,832 40,425 38,687 79,112 (159) 78,953	818,362 1,030,140 1,818,688 987,077 2,805,765 	(6,000,106) 608,402 (5,441,554) 255,375 (5,186,179) (1,500,000) (6,686,179) 75,525 336,817 412,342 1,449 413,791	75,688 2,545,722 2,492,961 236,647 2,729,608
Trustees other than SIPC: Contractual commitments (net recoveries) Securities (net recoveries) Cash Administration expenses Estimate of future recoveries* SIPC as Trustee: Securities (net recoveries) Cash Administration expenses (net recoveries)	5,898,713 7,134,544 13,310,656 3,331,870 16,642,526 ————————————————————————————————————	51,526,215 11,585,507 63,158,917 1,292,915 64,451,832 (10,000,000) 54,451,832 40,425 38,687 79,112 (159) 78,953	818,362 1,030,140 1,818,688 987,077 2,805,765 — 2,805,765 1,355,679 417,275 1,772,954 19,695 1,792,649 (1,000,000)	(6,000,106) 608,402 (5,441,554) 255,375 (5,186,179) (1,500,000) (6,686,179) 75,525 336,817 412,342 1,449 413,791	75,688 2,545,722 2,492,961 236,647 2,729,608
Trustees other than SIPC: Contractual commitments (net recoveries) Securities (net recoveries) Cash Administration expenses Estimate of future recoveries* SIPC as Trustee: Securities (net recoveries) Cash Administration expenses (net recoveries) Estimate of future recoveries*	5,898,713 7,134,544 13,310,656 3,331,870 16,642,526 ————————————————————————————————————	51,526,215 11,585,507 63,158,917 1,292,915 64,451,832 (10,000,000) 54,451,832 40,425 38,687 79,112 (159) 78,953	818,362 1,030,140 1,818,688 987,077 2,805,765 — 2,805,765 1,355,679 417,275 1,772,954 19,695 1,792,649 (1,000,000)	(6,000,106) 608,402 (5,441,554) 255,375 (5,186,179) (1,500,000) (6,686,179) 75,525 336,817 412,342 1,449 413,791	75,688 2,545,722 2,492,961 236,647 2,729,608 2,729,608
Trustees other than SIPC: Contractual commitments (net recoveries) Securities (net recoveries) Cash Administration expenses Estimate of future recoveries* SIPC as Trustee: Securities (net recoveries) Cash Administration expenses (net recoveries) Estimate of future recoveries* Direct payments: Securities	5,898,713 7,134,544 13,310,656 3,331,870 16,642,526 ————————————————————————————————————	51,526,215 11,585,507 63,158,917 1,292,915 64,451,832 (10,000,000) 54,451,832 40,425 38,687 79,112 (159) 78,953	818,362 1,030,140 1,818,688 987,077 2,805,765 	(6,000,106) 608,402 (5,441,554) 255,375 (5,186,179) (1,500,000) (6,686,179) 75,525 336,817 412,342 1,449 413,791 — 413,791	75,688 2,545,722 2,492,961 236,647 2,729,608 — 2,729,608 — — — — — — — — — — — — — — — — — — —
Trustees other than SIPC: Contractual commitments (net recoveries) Securities (net recoveries) Cash Administration expenses Estimate of future recoveries* SIPC as Trustee: Securities (net recoveries) Cash Administration expenses (net recoveries) Estimate of future recoveries* Direct payments: Securities	5,898,713 7,134,544 13,310,656 3,331,870 16,642,526 ————————————————————————————————————	51,526,215 11,585,507 63,158,917 1,292,915 64,451,832 (10,000,000) 54,451,832 40,425 38,687 79,112 (159) 78,953	818,362 1,030,140 1,818,688 987,077 2,805,765 — 2,805,765 1,355,679 417,275 1,772,954 19,695 1,792,649 (1,000,000) 792,649	(6,000,106) 608,402 (5,441,554) 255,375 (5,186,179) (1,500,000) (6,686,179) 75,525 336,817 412,342 1,449 413,791 413,791 34,140 216,099	2,492,961 236,647 2,729,608 2,729,608
Trustees other than SIPC: Contractual commitments (net recoveries) Securities (net recoveries) Cash Administration expenses Estimate of future recoveries* SIPC as Trustee: Securities (net recoveries) Cash Administration expenses (net recoveries) Estimate of future recoveries* Direct payments: Securities Cash Administration expenses (net recoveries)	5,898,713 7,134,544 13,310,656 3,331,870 16,642,526 ————————————————————————————————————	51,526,215 11,585,507 63,158,917 1,292,915 64,451,832 (10,000,000) 54,451,832 40,425 38,687 79,112 (159) 78,953	818,362 1,030,140 1,818,688 987,077 2,805,765 — 2,805,765 1,355,679 417,275 1,772,954 19,695 1,792,649 (1,000,000) 792,649	(6,000,106) 608,402 (5,441,554) 255,375 (5,186,179) (1,500,000) (6,686,179) 75,525 336,817 412,342 1,449 413,791 — 413,791 34,140 216,099 250,239	75,688 2,545,722 2,492,961 236,647 2,729,608 — 2,729,608 — — — — — — — — — — — — — — — — — — —
Trustees other than SIPC: Contractual commitments (net recoveries) Securities (net recoveries) Cash Administration expenses Estimate of future recoveries* SIPC as Trustee: Securities (net recoveries) Cash Administration expenses (net recoveries) Estimate of future recoveries* Direct payments: Securities Cash Administration expenses (net recoveries) Net change in estimated costs to	5,898,713 7,134,544 13,310,656 3,331,870 16,642,526 ————————————————————————————————————	51,526,215 11,585,507 63,158,917 1,292,915 64,451,832 (10,000,000) 54,451,832 40,425 38,687 79,112 (159) 78,953 — 78,953 — — — — — — — —	818,362 1,030,140 1,818,688 987,077 2,805,765 — 2,805,765 1,355,679 417,275 1,772,954 19,695 1,792,649 (1,000,000) 792,649 — 47,250 — 47,250 — 47,250	(6,000,106) 608,402 (5,441,554) 255,375 (5,186,179) (1,500,000) (6,686,179) 75,525 336,817 412,342 1,449 413,791 413,791 34,140 216,099 250,239 1,330 251,569	75,688 2,545,722 2,492,961 236,647 2,729,608 — 2,729,608 ————————————————————————————————————
Trustees other than SIPC: Contractual commitments (net recoveries) Securities (net recoveries) Cash Administration expenses Estimate of future recoveries* SIPC as Trustee: Securities (net recoveries) Cash Administration expenses (net recoveries) Estimate of future recoveries* Direct payments: Securities Cash Administration expenses (net recoveries)	5,898,713 7,134,544 13,310,656 3,331,870 16,642,526 ————————————————————————————————————	51,526,215 11,585,507 63,158,917 1,292,915 64,451,832 (10,000,000) 54,451,832 40,425 38,687 79,112 (159) 78,953 — — — — — — — — — — — — —	818,362 1,030,140 1,818,688 987,077 2,805,765 2,805,765 1,355,679 417,275 1,772,954 19,695 1,792,649 (1,000,000) 792,649 47,250 47,250 (500,000)	(6,000,106) 608,402 (5,441,554) 255,375 (5,186,179) (1,500,000) (6,686,179) 75,525 336,817 412,342 1,449 413,791 — 413,791 34,140 216,099 250,239 1,330 251,569 4,500,000	75,688 2,545,722 2,492,961 236,647 2,729,608 — 2,729,608 — — — — — — — — — — — — — — — — — — —
Trustees other than SIPC: Contractual commitments (net recoveries) Securities (net recoveries) Cash Administration expenses Estimate of future recoveries* SIPC as Trustee: Securities (net recoveries) Cash Administration expenses (net recoveries) Estimate of future recoveries* Direct payments: Securities Cash Administration expenses (net recoveries) Net change in estimated costs to	5,898,713 7,134,544 13,310,656 3,331,870 16,642,526 ————————————————————————————————————	51,526,215 11,585,507 63,158,917 1,292,915 64,451,832 (10,000,000) 54,451,832 40,425 38,687 79,112 (159) 78,953 — 78,953 — — — — — — — —	818,362 1,030,140 1,818,688 987,077 2,805,765 — 2,805,765 1,355,679 417,275 1,772,954 19,695 1,792,649 (1,000,000) 792,649 — 47,250 — 47,250 — 47,250	(6,000,106) 608,402 (5,441,554) 255,375 (5,186,179) (1,500,000) (6,686,179) 75,525 336,817 412,342 1,449 413,791 413,791 34,140 216,099 250,239 1,330 251,569	75,688 2,545,722 2,492,961 236,647 2,729,608 — 2,729,608 ————————————————————————————————————
Trustees other than SIPC: Contractual commitments (net recoveries) Securities (net recoveries) Cash Administration expenses Estimate of future recoveries* SIPC as Trustee: Securities (net recoveries) Cash Administration expenses (net recoveries) Estimate of future recoveries* Direct payments: Securities Cash Administration expenses (net recoveries) Net change in estimated costs to	5,898,713 7,134,544 13,310,656 3,331,870 16,642,526 ————————————————————————————————————	51,526,215 11,585,507 63,158,917 1,292,915 64,451,832 (10,000,000) 54,451,832 40,425 38,687 79,112 (159) 78,953 — — — — — — — — — — — — —	818,362 1,030,140 1,818,688 987,077 2,805,765 2,805,765 1,355,679 417,275 1,772,954 19,695 1,792,649 (1,000,000) 792,649 47,250 47,250 (500,000)	(6,000,106) 608,402 (5,441,554) 255,375 (5,186,179) (1,500,000) (6,686,179) 75,525 336,817 412,342 1,449 413,791 — 413,791 34,140 216,099 250,239 1,330 251,569 4,500,000	75,688 2,545,722 2,492,961 236,647 2,729,608 ————————————————————————————————————

^{*}SIPC was able to estimate costs (recoveries) commencing in 1979.

APPENDIX III

Distributions for Accounts of Customers For the Twelve Years Ended December 31, 1982

(In Thousands of Dollars)

	From Debtors' Estates (Including Securities)	From SIPC	Total
1971	\$ 271	\$ 401	\$ 672
1972	9,300	7,343	16,643
1973	170,672	31,706	202,378
1974	21,582	(222)*	21,360
1975	6,379	4,746	11,125
1976	19,901	764	20,665
1977	5,462	254	5,716
1978	1,242	2,518	3,760
1979	9,561	(4,779)*	4,782
1980	10,163	2,848	13,011
1981	36,738	63,238	99,976
1982	28,442	9,359	37,801
	\$319,713	\$118,176	\$437,889